Investment Summary

For the month ending 31 March 2020



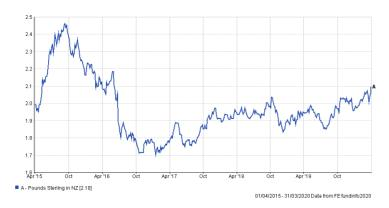
General Market Commentary

Equity markets suffered in the first quarter of 2020 as Covid-19 spread across borders, bringing global growth and business activity to a near halt. The sharp slowdown saw investor appetite evaporate, resulting in double-digit losses for most major global indices. The bull market in US equities quickly turned into a bear market, with major indices at one point falling as much as 30% from their record highs made in mid-February. The S&P 500 finished the end of March 20% lower than the start of the quarter. Local markets followed their global counterparts, the NZX fell 14.8% while the Australian 200 declined 24%, hitting the lowest levels since 2012.

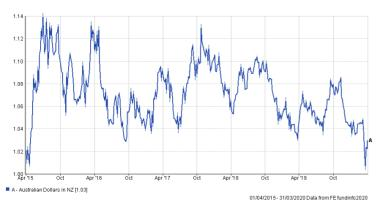
Meanwhile, both international bonds and NZ Bond prices rose as interest rates around the world were cut aggressively. Rising bond prices helped to soften the effect of declines in equity markets.

Covid-19 has caused one of the fastest supply and demand shocks on record. As countries moved into lockdown to protect citizens, economies came to a near standstill. While the outlook remains uncertain, we expect markets will be volatile until there is substantial evidence that Governments around the world have the virus under control.

GBP / NZD exchange rate for five years to 31 March 2020:



AUD / NZD exchange rate for five years to 31 March 2020:



About Garrison Bridge

Garrison Bridge Superannuation Scheme ('Scheme') is a New Zealand Superannuation Scheme, regulated by the Financial Markets Authority and offered in Australia under the Mutual Recognition Scheme. The Scheme is a managed superannuation scheme that offers eight investment options in NZD, AUD & GBP and has QROPS registration for foreign superannuation transfers.

Garrison Bridge is managed by Lifetime Asset Management Limited.

Ralph Stewart – Managing Director, Lifetime Asset Management Limited



Ralph Stewart was CEO of AXA Insurance New Zealand for 9 years and more recently the CEO of ACC. He has thirty years of experience in New Zealand's financial services sector, including 8 years as General Manager of Marketing & Strategy at TOWER Insurance. Ralph holds a Masters in Business Administration from Manchester University in England.

Disclaimer: Past performance is not an indicator of future performance. Neither Lifetime Asset Management Ltd nor any of its related companies accepts any liability for any loss or damage arising directly or indirectly out of the use of, or reliance on, the information provided in this document. Lifetime Asset Management Ltd is the manager and issuer, and Public Trust is the supervisor, of the Scheme. None of Lifetime, the Government, Public Trust, or any director, board member or nominee of any of those entities, or any other person, guarantees the Schemes' performance, returns or repayment of capital. To calculate your Prescribed Investor Rate (PIR) see the Product Disclosure Statement. The Schemes' Product Disclosure Statement is available at garrisonbridge.co.nz

Lifetime Asset Management Limited

Level 3, 120 Featherston Street, Wellington 6011, New Zealand PO Box 10760 The Terrace, Wellington 6143, New Zealand

T: +64 (0) 4 472 7902

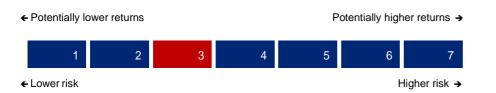
NZD Conservative Fund



Description of this Fund

New Zealand dollar (NZD) denominated fund employing a passive management strategy invested 80% in income assets (NZ fixed interest), with a 20% exposure to growth assets (NZ equities). The Investment objective seeks to track a composite index (before annual fund charge and tax), comprising 80% Bloomberg NZBond Govt 0+ Yr Index and 20% S&P/NZX 50 Gross Index (including imputation credits).

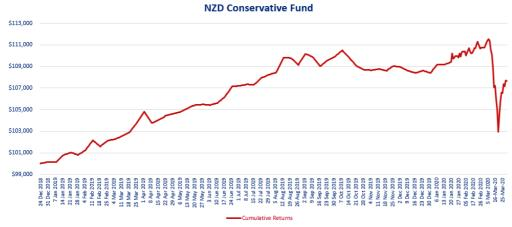
Risk indicator for the NZD Conservative Fund



The risk indicator is rated from 1 (low) to 7 (high). The rating reflects how much the value of the Fund's assets goes up and down. A higher risk generally means higher potential returns over time, but more ups and downs along the way. For further information on how the risk indicator is calculated, please see the Product Disclosure Statement.

Investment performance

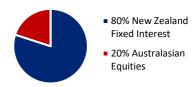
The chart below illustrates the performance of \$100,000 invested in the NZD Conservative Fund from inception on 24 December 2018 to 31 March 2020. The chart shows cumulative investment performance after fees, and tax (at 28%):



The below performance figures for the NZD Conservative Fund as at 31 March 2020. The returns are after fees and after taxes:

PIR Tax Rate	Month	Quarter	6-months	12-months	Inception
28%	-2.78%	-1.35%	-1.74%	2.91%	7.05%
0%	-2.77%	-0.66%	-2.03%	2.82%	7.73%

Target asset allocation



Underlying Investment Manager

Simplicity NZ is a leading investment manager in New Zealand with over \$1.2 billion in assets under management. Simplicity are a non-profit fund manager. Garrison Bridge use the Simplicity NZ Bond Fund & Simplicity NZ Share Fund.

Key facts

Inception date:

24 December 2018

Underlying Investment Manager:

Simplicity NZ Ltd

Supervisor:

Public Trust

Fund type:

Multi-rate Portfolio Investment Entity

Licenced Manager:

Lifetime Asset Management Ltd

Estimated annual fund charge: 1.09%

Disclaimer: Past performance is not an indicator of future performance. Neither Lifetime Asset Management Ltd nor any of its related companies accepts any liability for any loss or damage arising directly or indirectly out of the use of, or reliance on, the information provided in this document. Lifetime Asset Management Ltd is the manager and issuer, and Public Trust is the supervisor, of the Scheme. None of Lifetime, the Government, Public Trust, or any director, board member or nominee of any of those entities, or any other person, guarantees the Schemes' performance, returns or repayment of capital. To calculate your Prescribed Investor Rate (PIR) see the Product Disclosure Statement. The Schemes' Product Disclosure Statement is available at garrisonbridge.co.nz

Lifetime Asset Management Limited

Level 3, 120 Featherston Street, Wellington 6011, New Zealand PO Box 10760 The Terrace, Wellington 6143, New Zealand

T: +64 (0) 4 472 7902

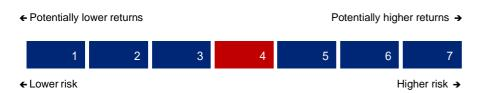
NZD Growth Fund



Description of this Fund

New Zealand dollar (NZD) denominated fund employing a passive management strategy invested 80% in growth assets (NZ equities), with a 20% exposure to income assets (NZ fixed interest). The Investment objective seeks to track a composite index (before annual fund charge and tax), comprising 80% S&P/NZX 50 Gross Index (including imputation credits) and 20% Bloomberg NZBond Govt 0+ Yr Index.

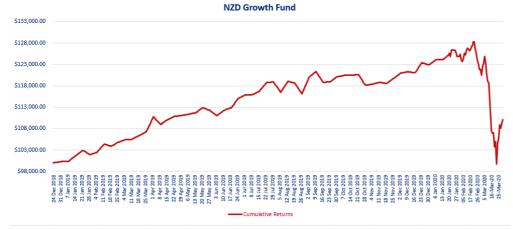
Risk indicator for the NZD Growth Fund



The risk indicator is rated from 1 (low) to 7 (high). The rating reflects how much the value of the Fund's assets goes up and down. A higher risk generally means higher potential returns over time, but more ups and downs along the way. For further information on how the risk indicator is calculated, please see the Product Disclosure Statement.

Investment performance

The chart below illustrates the performance of \$100,000 invested in the NZD Growth Fund from inception on 24 December 2018 to 31 March 2020. The chart shows cumulative investment performance after fees, and tax (at 28%):



The below performance figures for the NZD Growth Fund as at 31 March 2020. The returns are after fees and after taxes:

PIR Tax Rate	Month	Quarter	6-months	12-months	Inception
28%	-9.67%	-10.66%	-7.94%	0.24%	9.76%
0%	-9.47%	-10.28%	-7.87%	0.48%	10.47%

Target asset allocation



Underlying Investment Manager

Simplicity NZ is a leading investment manager in New Zealand with over \$1.2 billion in assets under management. Simplicity are a non-profit fund manager. Garrison Bridge use the Simplicity NZ Bond Fund & Simplicity NZ Share Fund.

Key facts

Inception date:

24 December 2018

Underlying Investment Manager:

Simplicity NZ Ltd

Supervisor:

Public Trust

Fund type:

Multi-rate Portfolio Investment Entity

Licenced Manager:

Lifetime Asset Management Ltd

Estimated annual fund charge: 1.09%

Disclaimer: Past performance is not an indicator of future performance. Neither Lifetime Asset Management Ltd nor any of its related companies accepts any liability for any loss or damage arising directly or indirectly out of the use of, or reliance on, the information provided in this document. Lifetime Asset Management Ltd is the manager and issuer, and Public Trust is the supervisor, of the Scheme. None of Lifetime, the Government, Public Trust, or any director, board member or nominee of any of those entities, or any other person, guarantees the Schemes' performance, returns or repayment of capital. To calculate your Prescribed Investor Rate (PIR) see the Product Disclosure Statement. The Schemes' Product Disclosure Statement is available at garrisonbridge.co.nz

Lifetime Asset Management Limited

Level 3, 120 Featherston Street, Wellington 6011, New Zealand PO Box 10760 The Terrace, Wellington 6143, New Zealand

T: +64 (0) 4 472 7902

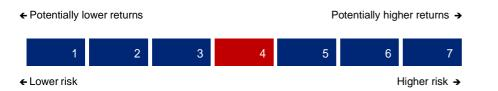
AUD Balanced Fund



Description of this Fund

Australian dollar (AUD) denominated fund employing a passive management strategy invested 60% in growth assets (equities), with a 40% exposure to income assets (fixed interest). The Investment objective seeks to track a composite index (before annual fund charge and tax), comprising 60% MSCI World ex-Australia net div (NZD hedged) and 40% FTSE World Government Bond Index (NZD hedged).

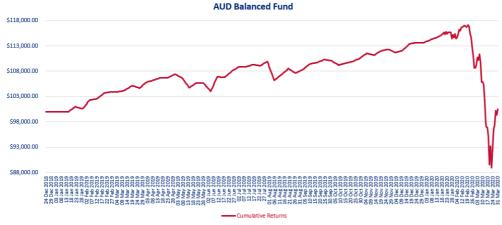
Risk indicator for the AUD Balanced Fund



The risk indicator is rated from 1 (low) to 7 (high). The rating reflects how much the value of the Fund's assets goes up and down. A higher risk generally means higher potential returns over time, but more ups and downs along the way. For further information on how the risk indicator is calculated, please see the Product Disclosure Statement.

Investment performance

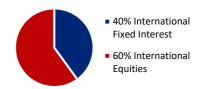
The chart below illustrates the performance of \$100,000 invested in the AUD Balanced Fund from inception on 24 December 2018 to 31 March 2020. The chart shows cumulative investment performance after fees, and tax (at 28%):



The below performance figures for the AUD Balanced Fund as at 31 March 2020. The returns are after fees and after taxes:

PIR Tax Rate	Month	Quarter	6-months	12-months	Inception
28%	-7.81%	-12.07%	-9.05%	-5.45%	-0.96%
0%	-7.51%	-11.53%	-8.36%	-4.19%	0.52%

Target asset allocation



Underlying Investment Manager

Vanguard Investments is the largest provider of mutual funds and the second-largest provider of exchange traded funds (ETF's). Vanguard currently have over AUD \$6.8 trillion in assets under management. Garrison Bridge use the Vanguard International Fixed Interest Index (Hedged) ETF & Vanguard MSCI Index International Shares (Hedged) ETF within the AUD Balanced Fund.

Key facts

Inception date:

24 December 2018

Underlying Investment Manager:

Vanguard Investments Australia

Supervisor:

Public Trust

Fund type:

Multi-rate Portfolio Investment Entity

Licenced Manager:

Lifetime Asset Management Ltd

Estimated annual fund charge: 1.19%

Disclaimer: Past performance is not an indicator of future performance. Neither Lifetime Asset Management Ltd nor any of its related companies accepts any liability for any loss or damage arising directly or indirectly out of the use of, or reliance on, the information provided in this document. Lifetime Asset Management Ltd is the manager and issuer, and Public Trust is the supervisor, of the Scheme. None of Lifetime, the Government, Public Trust, or any director, board member or nominee of any of those entities, or any other person, guarantees the Schemes' performance, returns or repayment of capital. To calculate your Prescribed Investor Rate (PIR) see the Product Disclosure Statement. The Schemes' Product Disclosure Statement is available at garrisonbridge.co.nz

Lifetime Asset Management Limited

Level 3, 120 Featherston Street, Wellington 6011, New Zealand PO Box 10760 The Terrace, Wellington 6143, New Zealand

T: +64 (0) 4 472 7902


GBP Conservative Fund



Description of this Fund

Great British pound (GBP) denominated fund employing a passive management strategy invested 80% in income assets (international fixed interest), with a 20% exposure to growth assets (international equities). The Investment objective seeks to track a composite index (before annual fund charge and tax), comprising 80% Bloomberg Barclays Global Aggregate Bond Index (GBP hedged) and 20% MSCI World net div (LCT).

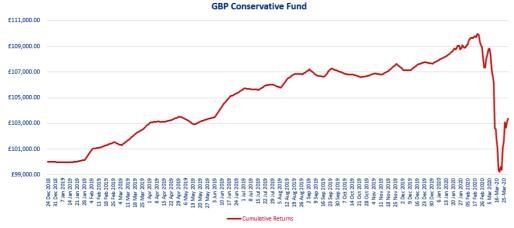
Risk indicator for the GBP Conservative Fund



The risk indicator is rated from 1 (low) to 7 (high). The rating reflects how much the value of the Fund's assets goes up and down. A higher risk generally means higher potential returns over time, but more ups and downs along the way. For further information on how the risk indicator is calculated, please see the Product Disclosure Statement.

Investment performance

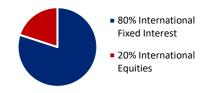
The chart below illustrates the performance of £100,000 invested in the GBP Conservative Fund from inception on 24 December 2018 to 31 March 2020. The chart shows cumulative investment performance after fees, and tax (at 28%):



The below performance figures for the GBP Conservative Fund as at 31 March 2020. The returns are after fees and after taxes:

PIR Tax Rate	Month	Quarter	6-months	12-months	Inception
28%	3.71%	-4.43%	-4.64%	-1.73%	0.90%
0%	-3.71%	-3.99%	-3.51%	0.29%	3.36%

Target asset allocation



Underlying Investment Manager

BlackRock Asset Management are the world's largest global investment manager with over USD\$6.84 trillion in assets under management. BlackRock's largest division is iShares which has over 800 exchangetraded funds (ETF's). Garrison Bridge invest in the iShares Global Aggregate Bond UCITS ETF & iShares Core MSCI World UCTIS ETF.

Key facts

Inception date:

24 December 2018

Underlying Investment Manager:

BlackRock Asset Management

Supervisor:

Public Trust

Fund type:

Multi-rate Portfolio Investment Entity

Licenced Manager:

Lifetime Asset Management Ltd

Estimated annual fund charge: 1.14%

Disclaimer: Past performance is not an indicator of future performance. Neither Lifetime Asset Management Ltd nor any of its related companies accepts any liability for any loss or damage arising directly or indirectly out of the use of, or reliance on, the information provided in this document. Lifetime Asset Management Ltd is the manager and issuer, and Public Trust is the supervisor, of the Scheme, None of Lifetime, the Government, Public Trust, or any director, board member or nominee of any of those entities, or any other person, guarantees the Schemes' performance, returns or repayment of capital. To calculate your Prescribed Investor Rate (PIR) see the Product Disclosure Statement. The Schemes' Product Disclosure Statement is available at garrisonbridge.co.nz

Lifetime Asset Management Limited

Level 3, 120 Featherston Street, Wellington 6011, New Zealand PO Box 10760 The Terrace, Wellington 6143, New Zealand

T: +64 (0) 4 472 7902

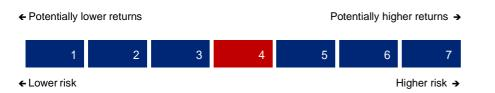
GBP Growth Fund



Description of this Fund

Great British pound (GBP) denominated fund employing a passive management strategy invested 80% in growth assets (international equities), with a 20% exposure to income assets (international fixed interest). The Investment objective seeks to track a composite index (before annual fund charge and tax), comprising 80% MSCI World net div (LCT) and 20% Bloomberg Barclays Global Aggregate Bond Index (GBP hedged).

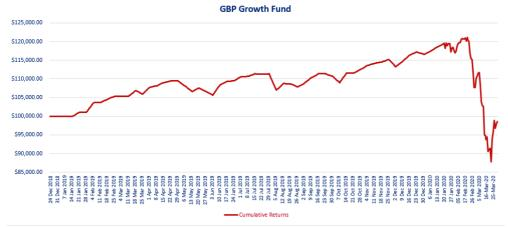
Risk indicator for the GBP Growth Fund



The risk indicator is rated from 1 (low) to 7 (high). The rating reflects how much the value of the Fund's assets goes up and down. A higher risk generally means higher potential returns over time, but more ups and downs along the way. For further information on how the risk indicator is calculated, please see the Product Disclosure Statement.

Investment performance

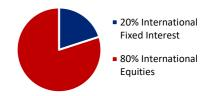
The chart below illustrates the performance of £100,000 invested in the GBP Growth Fund from inception on 24 December 2018 to 31 March 2020. The chart shows cumulative investment performance after fees, and tax (at 28%):



The below performance figures for the GBP Growth Fund as at 31 March 2020. The returns are after fees and after taxes:

PIR Tax Rate	Month	Quarter	6-months	12-months	Inception
28%	8.53%	-15.77%	-12.29%	-9.36%	-3.64%
0%	-8.49%	-15.45%	-11.32%	-7.60%	-1.40%

Target asset allocation



Underlying Investment Manager

BlackRock Asset Management are the world's largest global investment manager with over USD\$6.84 trillion in assets under management. BlackRock's largest division is iShares which has over 800 exchange-traded funds (ETF's). Garrison Bridge invest in the iShares Global Aggregate Bond UCITS ETF & iShares Core MSCI World UCTIS ETF.

Key facts

Inception date:

24 December 2018

Underlying Investment Manager:

BlackRock Asset Management

Supervisor:

Public Trust

Fund type:

Multi-rate Portfolio Investment Entity

Licenced Manager:

Lifetime Asset Management Ltd

Estimated annual fund charge: 1.29%

Disclaimer: Past performance is not an indicator of future performance. Neither Lifetime Asset Management Ltd nor any of its related companies accepts any liability for any loss or damage arising directly or indirectly out of the use of, or reliance on, the information provided in this document. Lifetime Asset Management Ltd is the manager and issuer, and Public Trust is the supervisor, of the Scheme. None of Lifetime, the Government, Public Trust, or any director, board member or nominee of any of those entities, or any other person, guarantees the Schemes' performance, returns or repayment of capital. To calculate your Prescribed Investor Rate (PIR) see the Product Disclosure Statement. The Schemes' Product Disclosure Statement is available at garrisonbridge.co.nz

Lifetime Asset Management Limited

Level 3, 120 Featherston Street, Wellington 6011, New Zealand PO Box 10760 The Terrace, Wellington 6143, New Zealand

T: +64 (0) 4 472 7902

